

Ventus

COMPACT 2020







VENTUS COMPACT SUSPENDED AIR HANDLING UNITS



up to 92% recovery efficiency





MINERAL WOOL INSULATION



HIGHLY EFFICIENT HEX COUNTER-FLOW HEAT RECOVERY



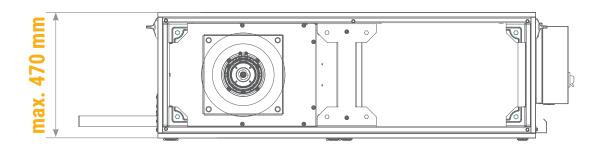
ENERGY SAVING AND SILENT FANS WITH EC MOTORS



PLUG&PLAY PRODUCT



INTEGRATED MULTIFUNCTIONAL CONTROLS



VENTUS COMPACT FLOOR MOUNTED AIR HANDLING UNITS







MINERAL WOOL INSULATION



HIGHLY EFFICIENT ROTARY HEAT WHEELS



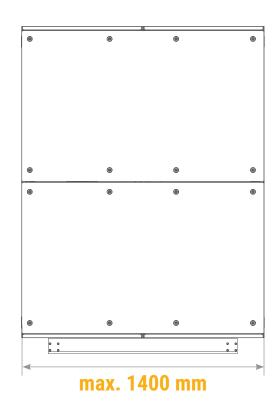
ENERGY SAVING AND SILENT FANS WITH EC MOTORS



PLUG&PLAY PRODUCT



INTEGRATED MULTIFUNCTIONAL CONTROLS



VENTUS COMPACT SUSPENDED AIR HANDLING UNITS

CASING

» Panels filled with mineral wool, enclosed with steel sheet on both sides.




CONTROLS

Multifunctional controls, integrated with the unit – fully pre-configured and ready to run.

MINI-PLEAT FILTERS

Air filters with extended high efficiency filtration surface.

- » Supply EU7 (ePM2,5 65%)
- » Exhaust EU5 (ePM10 50%)



ENERGY RECOVERY

- » Highly efficient counterflow hex recovery with by-pass.
- » Recovery efficiency reaching 92%

EC MOTORS

Efficient, silent and low vibrations fan with electronically commutated motor in a IE4 class.


VENTUS COMPACT FLOOR-MOUNTED UNITS

CASING



ENERGY RECOVERY

- » Highly efficient heat wheel driven by EC motor.
- » Recovery efficiency reaching 86%



CONTROLS

Multifunctional controls, integrated with the unit – fully pre-configured and ready to run.

EC MOTORS

Efficient, silent and low vibrations fan with electronically commutated motor in a IE4 class.

VENTUS COMPACT SUSPENDED AIR HANDLING UNITS

Base unit overall data

Unit size	Nominal airflow	Airflow range	Height	Width	Duct connection heigth	Duct connection width
	[m³/h]	[m³/h]	[mm]	[mm]	[mm]	[mm]
VVS005s	500	150 - 650	380	790	318	335
VVS010s	1000	300 - 1100	380	1150	318	515
VVS015s	1500	450 - 1650	380	1550	318	715
VVS020s	2000	600 - 2200	470	1610	408	743
VVS030s	3000	900 - 3300	470	2160	408	1018

Section length

Unit size		F	Н	С	НС	
	Base unit	Additional air treatment functions				
	[mm]	[mm]	[mm]	[mm]	[mm]	
VVS005s	1230	180	200 - 370	370 - 460	460 - 920	
VVS010s	1500	180	200 - 370	370 - 460	460 - 920	
VVS015s	1500	180	200 - 370	370 - 460	460 - 920	
VVS020s	1828	180	200 - 370	370 - 460	460 - 920	
VVS030s	1828	180	200 - 370	370 - 460	460 - 920	

Duct accessories

Dimmension WxH [mm]	VVS005s	VVS010s	VVS015s	VVS020s	VVS030s
Flexible connection	305x288	485x288	685x288	730x375	1005x375
Air damper	305x288	485x288	685x288	730x375	1005x375
Rectangle spigot	330x310/300x300	510x310/400x350	710x310/400x350	740x400/500x400	1015x400/800x400
Rounded spigot	330x310/355	510x310/355	710x310/355	740x400/450	1015x400/450

VENTUS COMPACT FLOOR MOUNTED AIR HANDLING UNITS

Base unit overall data

Unit size	Nominal airflow	Airflow range	Height	Width	Duct connection heigth	Duct connection width
	[m³/h]	[m³/h]	[mm]	[mm]	[mm]	[mm]
VVS021c	2100	840 - 2310	991	967	345	860
VVS030c	3000	900 - 3300	1255	967	480	860
VVS040c	4000	1200 - 4400	1255	1174	480	1065
VVS055c	5500	1650 - 6050	1525	1345	615	1235
VVS075c	7500	2250 - 8250	1765	1486	735	1380
VVS100c	10000	3000 - 11000	1965	1666	835	1560
VVS120c	12000	3600 - 13200	2039	1897	870	1790
VVS150c	15000	4500 - 16500	2241	2091	970	1985

Height includes 90 mm base rail

Base unit lengths

Unit size		▼ Image: Second control of the cont	4
VVS021c	1240	1080	1080
VVS030c	1240	1080	1080
VVS040c	1240	1080	1080
VVS055c	1240	1080	1080
VVS075c	1240	1080	1080
VVS100c	1300	1300	1080
VVS120c	1300	1300	1080
VVS150c	1300	1300	1080

Additional section length

Unit size	F	Н	С	НС	S
	[mm]	[mm]	[mm]	[mm]	[mm]
VVS021c	240	280 - 420	370 - 550	550 - 700	1080
VVS030c	240	280 - 420	370 - 550	550 - 700	1080
VVS040c	240	280 - 420	370 - 550	550 - 700	1080
VVS055c	240	280 - 420	450 - 630	630 - 780	1080
VVS075c	240	280 - 420	450 - 630	630 - 780	1080
VVS100c	240	280 - 420	650 - 830	830 - 980	1080
VVS120c	240	280 - 420	650 - 830	830 - 980	1080
VVS150c	240	280 - 420	670 - 850	850 - 1000	1080

VMS – VENTUS MANAGEMENT SYSTEM

VTS supplies control system with a factory-implemented application for remote monitoring and management of the operating parameters of the units in real time via a web browser on any mobile device.

VENTUS MANAGEMENT SYSTEM

- » Remote monitoring and management of units parameters.
- » Easy and intuitive change of the devices operating mode.
- » Quick setup up of the optimal units operating schedule.
- » Visualisations of any devices parameters current and stored data.
- » Reading of consumed and saved energy.
- » Accessed to PC, mobile device, web browser.









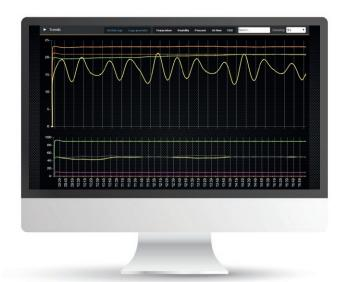


Graphical operation calendar:

» Changing time intervals using sliders

Faults and alarms handling:

- » Clearing alarms
- » Alarm logging





Charts of unit's operation:

- » Two charts main and secondary
- » Free selection of the set of parameters for monitoring and assigning them to selected ranges

Analysis of savings resulting from the operating scenario used:

- » Graphical representation of the use of particular energy media
- » Costs and savings shown in any currency.

CLIMACAD ONLINE 4.0 (CCOL 4)



CCOL4 IS COMPATIBLE WITH:

» all browsers











» all operating system







» all devices



DATA EXPORT TO









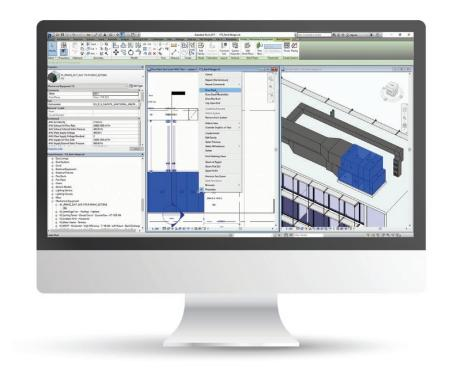


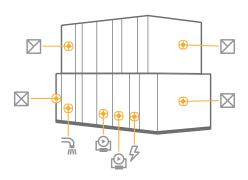




VTS BIM - A NEW APPROACH TO DIGITAL MODELS OF AIR-HANDLING UNITS

VTS has created a possibility of dynamic online generation of digital models of the units VENTUS VVS, VENTUS Compact and American VENTUS AVS. This is possible due to the launch of the new ClimaCAD OnLine 4.0 product selection program that features an .rfa [Revit®] file generator

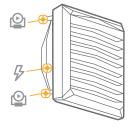


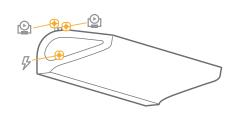


Generated objects contain detailed parameters connectors:

- » air systems
- » hydraulic systems
- » sanitary systems
- » electric systems

as well as the complete dimensional data, including unit's maintenance and service (repair) zone.





VTS also provides digital models of WING air curtains and VOLCANO air heaters.

The models contain:

- » parametrized electric and hydraulic connectors,
- » mount options vertically and horizontally,
- » presentation of the range of air stream,
- » parameter of any inclination angle of an air heater in relation to the horizontal plane.

Models can be downloaded from: https://vtsgroup.com/vts-bim


















ZDROFIT GYM



GREEN CAFFE NERO





VTS Group Headquarters location and contact

VTS Group S.A. 11-13, Boulevard de la Foire, L-1528 Luxembourg

Phone: +35 22 021 18 07-22

VTS Sp. z o.o.
Olivia Tower
Al. Grunwaldzka 472 A
80-309 Gdańsk, Poland
T: +48 (58) 628 13 54
F: +48 (58) 628 13 22
vtsgroup@vtsgroup.com